

Recite Me

User Guide

t: +44 (0) 191 432 8092 e: info@reciteme.com w: www.recite.me 3.04 Baltimore House Baltic Business Quarter Gateshead NE8 3DF

Toolbar Button Guide

Click the Recite button on the website to bring up the Recite Toolbar



Rewind to the previous paragraph of text



Change the text dimensions



Click the Play button to read the text aloud



Dictionary



Skip forward to the next paragraph of text



Remove images and view in plain text mode



Decrease the text size



Highlight the text then click to download text as an MP3



Change the Font



Translate text into a different language



Increase the text size



Magnify what is on the screen



Change the background, text and link colours



Adjust your Recite settings



Enable the Reading Ruler



User Log in/out

Recite Me User Guide



Text to Speech

The following will guide you on how to use the Recite toolbar to read text aloud.

- 1) Once the toolbar has been enabled, click on the play button or hover over some text on the page.
- 2) Click off the text or click to Stop button to Stop recite from reading aloud.
- 3) Click the forwawrd and back buttons to jump to the next or go to the previous paragraph.



About



Our team of developers and advisers are there to help improve your organisation's website accessibility. Based in the Cloud, Recite is quick and easy to implement and works across all devices. Put simply our web accessibility of software solution transforms the accessibility of your website by adding one line of code to your website. The implementation of our solution is simple, fast and effective. Visitors to your website the future website the future accessibility of your website by adding one line of code to your website. The Me button. With our integrated statistics tool we can tell you how many of your web visitors have used Recite and how long they have spent on each of your pages.

We offer a range of one to three year subscription packages to meet your web accessibility needs. Contact us today for an introductory session and product demonstration. Back to top

Change the Font and Text Size

The following will guide you on how to use the Recite toolbar to change the text.

- 1) Once the toolbar has been enabled, click on the Font icon and select the font you would like to change the text to.
- 2) To increase the size of the text click on the plus (+) icon
- 3) To decrese the size of the text click on the minus (-) icon
- 4) Click on the 'Reset' button to restore the default font and text size.



About

How We Can Help Your Organisation

Our team of developers and advisers are there to help improve your organisation's website accessibility. Based in the Cloud, Recite is quick and easy to implement and works across all devices. Put simply our web accessibility software solution transforms the accessibility of your website by adding one line of code to your website. The implementation of our solution is simple, fast and effective. Visitors to your website then have a full-range of customisable options available to them at one click of the Recite Me button. With our integrated statistics tool we can tell you how many of your web visitors have used Recite and how long they have spent on each of your pages.

We offer a range of one to three year subscription packages to meet your web accessibility needs. Contact us today for an introductory session and product demonstration.

Back to top


Aa



Change the Background, Text and Link Colours.

The following will guide you on how to use the Recite toolbar to change the colours.

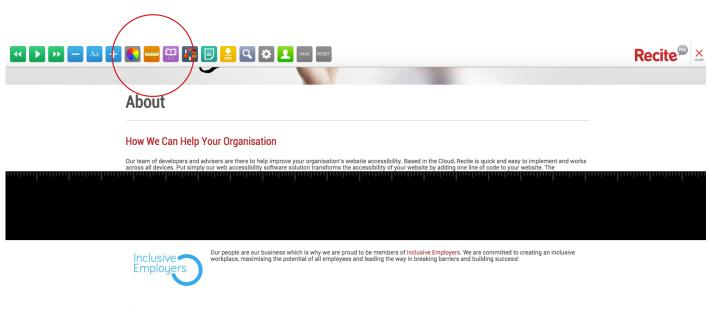
- 1) Once the toolbar has been enabled, click on the colour wheel icon.
- 2) Select a colour combination to see the background and text colour change.
- 3) Click on default to reset the colours.



Using the Reading Ruler

The following will guide you on how to use the Reading Ruler.

- 1) Once the toolbar has been enabled, click on the Ruler icon to show the ruler
- 2) Use you mouse to move the ruler up and down.
- 3) Click on the ruler icon to disable the ruler.



Who We Support

We are proud to be members of the British Assistive Technology Association (BATA). We support BATA's 4 key aims:



to campaign for the rights and interests of those needing assistive technology.

- to campaign for the rights and interests of these needing assistive technology.
 to provide expert and impartial support and advice to government departments and agencies.
- to educate and inform widely on the benefits of assistive technology.

+ to promote British assistive technology products and expertise at home and overseas.



We are proud to support Go ON Gold, a national campaign to raise awareness about the barriers faced by disabled people in accessing computers and the internet, and to help remove those barriers. An amazing 43% of disabled people have never been online; we support this campaign to widen internet access.



Using the Dictionary

The following will guide you on how to use the Dictionary with Recite.

- 1) Once the toolbar has been enabled, click on the Dictionary button
- 2) Highlight a word on the page
- 3) The definition will appear in the Dictionary pop up.



How We Can Help Your Organisation

Our team of developers and advisers are there to help improve your organisation's website accessibility. Based in the Cloud, Recite is quick and easy to implement and works across all devices. Put simply our web accessibility software solution transforms the accessibility of your website by adding one line of code to your website. The implementation of our solution is simple, fast and effective. Visitors to your website the future website the future accessibility of your website by adding one line of code to your website. The Method website the future website the future website then have a full-range of customisable options available to them at one click of the Recite Me button. With our integrated statistics tool we can tell you how many of your web visitors have used Recite and how long they have spent on each of your pages. We offer a range of one to three year subscription packages to meet your web accessibility needs. Contact us today for an introductory session and product demonstration Back to top

We Are An Inclusive Employer



Our people are our business which is why we are proud to be members of Inclusive Employers. We are committed to creating an inclusive workplace, maximising the potential of all employees and leading the way in breaking barriers and building success!

Who We Support



We are proud to be members of the British Assistive Technology Association (BATA). We support BATA's 4 key aims:



• to campaign for the rights and interests of those needing assistive technology · to provide expert and impartial support and advice to government departments and agencies

- · to educate and inform widely on the benefits of assistive technology.
- · to promote British assistive technology products and expertise at home and overseas.



Translate Text

The following will show you how to use Recite's Translation Tools

- 1) On the toolbar click on the translate button and you will see a dropdown.
- 2) Select a language from the dropdown list
- 3) This will translate the website into the selected language.
- 4) Click 'default' in the dropdown or the reset button on the toolbar to return to the default language.



Environ

Comment nous pouvons aider votre organisation

Notre équipe de développeurs et de conseillers sont là pour vous aider à améliorer le site web de l'accessibilité de votre organisation. Basé dans le Cloud, Recite est rapide et facile à mettre en œuvre et fonctionne sur tous les appareils. Mettez simplement notre solution logicielle de l'accessibilité du Web transforme l'accessibilité de votre site Web en ajoutant une ligne de code à votre site Web. La mise en œuvre de notre solution est simple, rapide et efficace. Les visiteurs de votre site votre site de votre site web en ajoutant une ligne de code à votre site du bouton Récite-moi. Grâce à notre outil de statistiques intégré, nous pouvons vous dire combien de vos visiteurs web ont utilisé réciter et combien de temps lis on trassé sur chacune de vos pages.

Nous offrons une gamme d'une à trois formules d'abonnement de l'année pour répondre à vos besoins en matière d'accessibilité Web. Contactez-nous aujourd'hui pour une séance d'initiation et de démonstration de produits.

Retour en haut de page

Nous sommes un employeur inclusif



Nos gens sont notre entreprise qui est pourquoi nous sommes fiers d'être membres de Les employeurs compris. Nous nous engageons à créer un milieu de travail inclusif, maximiser le potentiel de tous les employés et ouvre la voie à briser les barrières et la construction de succès!

Qui nous aidons



Nous sommes fiers d'être membres de la Association technologie de la Colombie d'aide (BATA). Nous soutenons 4 principaux objectifs de Bata:

• faire campagne pour les droits et les intérêts de ceux qui ont besoin d'assistance. · qui fournit une expertise et un soutien impartial et des conseils aux ministères et organismes gouvernementaux



Magnify the page

The following will guide you on how to use the Recite Magnifier.

- 1) Once the toolbar has been enabled, click on the magnifier button.
- 2) Click on the magnifier and use the mouse to move the magnifier around the page.
- 3) Click on the magnifier button to disable the magnifier.





Enable Plain Text Mode

The following will guide you on how to enable Plain Text Mode.

- 1) Once the toolbar has been enabled, click on the plain text button to strip all the stying from the page.
- 2) While in plain text mode a 'Margins' button will appear (this will be explained on the next page)
- 3) Click on the Plain text mode button or the 'Reset' button to restore the default styling.

Recite[®]



About

How We Can Help Your Organisation

Our team of developers and advisors are there to help improve your organisation's website accessibility. Based in the Cloud, Recite is quick and easy to implement and works across all devices. Put simply our web accessibility offware solution transforms the accessibility of your website by adding one line of code to your website. The implementation of our solution is simple, fast and effective. Visitors to your website then have a full-range of customisable options available to them at one click of the Recite Me button. With our integrated statistics tool we can tell you how many of your web visitors have used Recite and how long they have spont on each of your pages.

We offer a range of one to three year subscription packages to meet your web accessibility needs. Contact us today for an introductory session and product demonstration.

Back to top

We Are An Inclusive Employer

Our people are our business which is why we are proud to be members of Inclusive Employers. We are committed to creating an inclusive workplace, maximising the potential of all employees and leading the way in breaking barriers and building success!

Who We Support

We are proud to be members of the British Assistive Technology Association (BATA). We support BATA's 4 key aims:

- to campaign for the rights and interests of those needing assistive technology.
 to provide expert and impartial support and advice to government departments and agencies.
 to educate and inform widely on the benefits of assistive technology.
 to promote British assistive technology products and expertise at home and overseas.

We are proud to support Go ON Gold, a national campaign to raise awareness about the barriers faced by disabled people in accessing computers and the internet, and to help remove those barriers. An amazing 43% of disabled people have never been online; we support this campaign to widen internet access.

Back to top

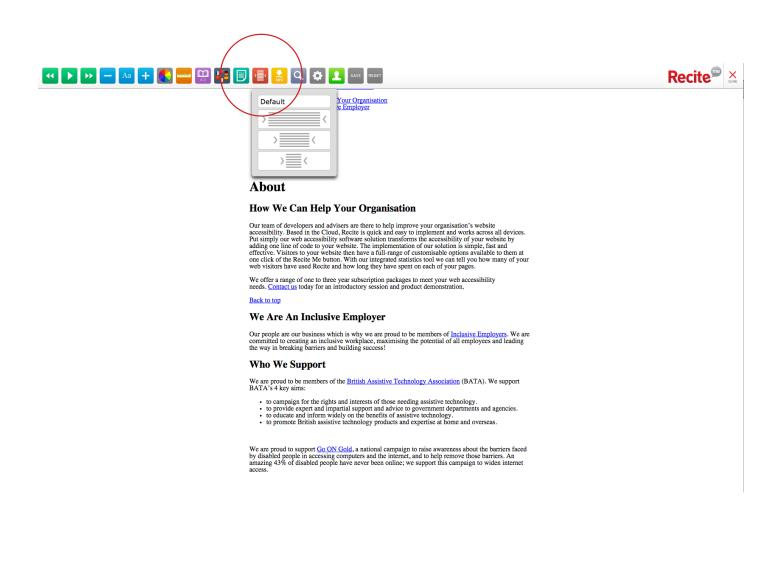
- About Product Features
- Corporate Public Sector News & Events Resellers
- Resellers Contact Us
- Meet The Team Web Accessibility Standards Request A Free Trial FAQ



Adjust the Text Margins while in Plain Text Mode

The following will guide you on how to adjust the Margins while in Plain Text Mode.

- 1) The Margins button will appear once Plain text mode is enabled.
- Click off the Margins button and select from the dropdown to change to margins around the text.
- 3) Click on 'Default' or the 'Reset' button to restore the default margins.

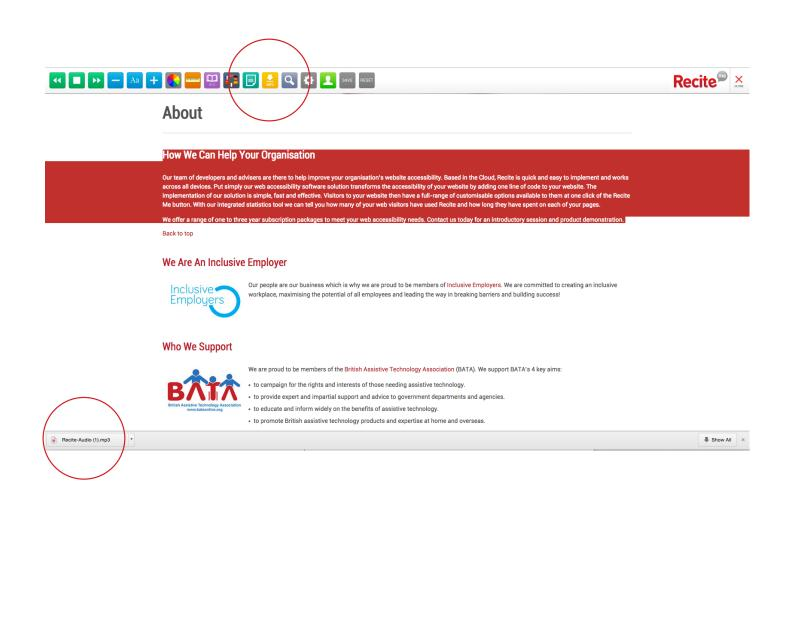




Download text as MP3

The following will show you how to convert text from a page into an MP3.

- 1) Highlight the text that you would like to save as an MP3
- 2) Click on the MP3 button
- 3) The selected text will now download as an MP3.





Adjust your Recite Settings

The following will show you how to adjust your Recite Settings.

- 1) Once the toolbar has been enabled, click on the settings button to reveal the settings dropdown
- 2) Adjust the settings using the buttons on the dropdown
- 3) Click the Settings button to hide the dropdown.

